

Ebook Central User Guide

Downloading E-books on Your Workstation or iPad

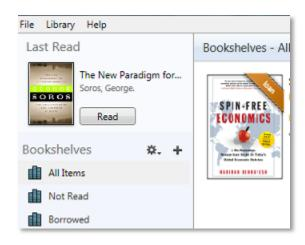
In this document

- First step: Install Adobe Digital Editions
- Download and check out on your office workstation
- <u>Download and check out on your iPad or iPhone</u>
- Read online (an alternative to downloading)
- Need more help?

Look for ebookcentral.proquest.com in the full text link.

Need more help? Ask! A Librarian

First Step: Install Adobe Digital Editions (ADE)



What is Adobe Digital Editions?

Some e-books require Adobe Digital Editions (ADE) for downloading or reading on a tablet or smartphone.

ADE is Digital Rights Management software.

It supports bookmarking, notes, and limited printing according to the publishers' restrictions.

How to Install ADE

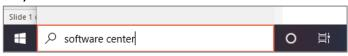
Fund Staff:

- 1. Install ADE from the Software Center, from the Start menu on your office workstation. For help, contact the IT Helpdesk at 3-6631 or ithelpdesk@imf.org
- 2. Create an Adobe ID at http://accounts.adobe.com and Authorize your Computer.
 - Open ADE. Click on Help, and then Authorize Computer.
 - If you don't have an Adobe ID, you will be prompted to create one on the Adobe website.
 - Return to ADE and select Authorize Computer. Enter your Adobe account information.



Bank Staff:

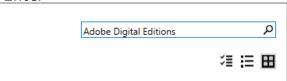
- 1. Create your Adobe ID account at http://accounts.adobe.com
- 2. In your PC enter "Software Center"



3. Click on "Software Center". A new window will open.



4. In the top right corner you will find a search box, enter "Adobe Digital Editions." Hit "Enter"



5. Click on "Adobe Digital Editions" logo.



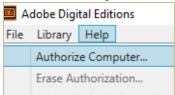
6. Click on the **Install** button.



7. Follow the self-installation prompts.



- 8. **In your PC**, open ADE.
- 9. Go to the Help menu, click on Authorize Computer



10.Enter your Adobe ID account password, click on **Authorize**.



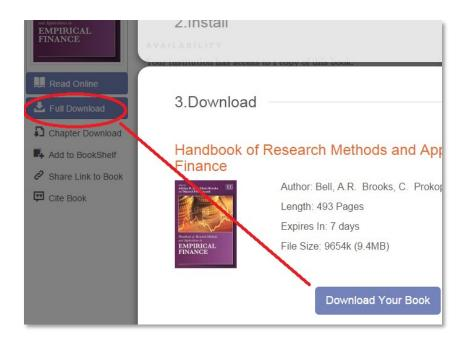


Download and check out on your office workstation

When you download an e-book, you can read it from your desktop or work laptop without being connected to the Intranet or Internet.

- You must create an Ebook Central account.
- You must install Adobe Digital Editions. See <u>ADE Installation Instructions</u>.

How to Download



On the Ebook Central e-book page:

- 1. Sign in or create an account.
- 2. Click on Full Download.
- 3. Follow the 3 simple steps to identify your device, install ADE, and download.
- 4. If prompted to Open, Save, or Cancel, OPEN the e-book.
- 5. The book will open in ADE. It will be checked out to you for 7 days to read on your computer.



6. If you close your e-book or log out of your computer, you can reopen the e-book by opening ADE > Borrowed items on the Bookshelf.

Note: If you want to print a range of pages or several chapters, it's best to select Read Online. In that case, do *not* log in to Proquest or select Full Download.

Download and check out on your iPad or iPhone

When you download an e-book, you can read it from your iPhone or iPad without being connected to the Intranet or Internet.

- You must download the ADE app to your iPhone or iPad.
- You must have an Ebook Central account.

First, from your iPad or iPhone:

- 1. From iTunes, install the free Adobe Digital Editions (ADE) app.
- 2. Log in and authorize the app with your ADE account. See <u>Install Adobe Editions</u>.

Next, at your workstation:

- 3. On the Ebook Central e-book page, sign in or create an account.
- 4. Click on Full Download. See <u>Download and check out on your office workstation</u>.

Now open the e-book on your iPad or iPhone:

5. **In your mobile device,** open the ADE app.



6. Tap on the **Menu icon** and then on **Settings.**



7. Tap on **Authorize**



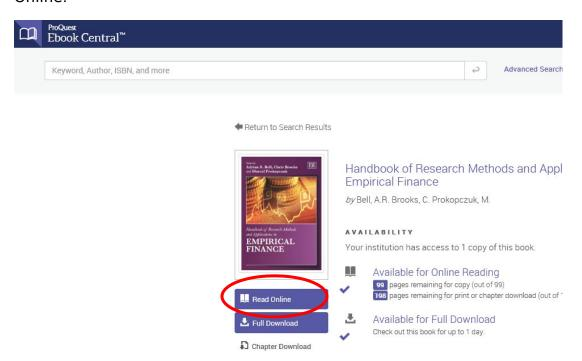
Accounts Authorize Adobe Digital Editions with a valaccess your library Authorize

- 8. Enter your Adobe ID account, tap on **Authorize.**
- 9. To synchronize your books, go to the Menu icon, tap on Refresh.



Read online

You do not have to sign in, install ADE or download an e-book to read it. Simply click Read Online!



You can **only open or view a small section at a time**. You do not need to install or open ADE to do this.

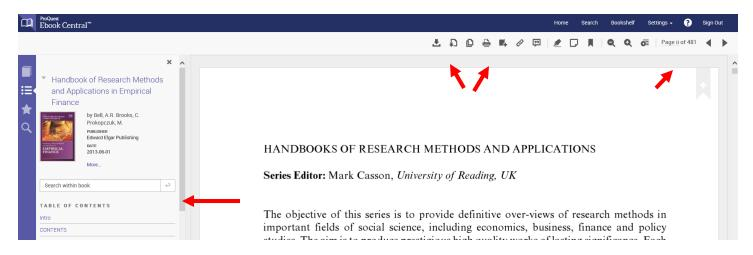
- You must be connected to the IMF or World Bank Group network.
- If the options to read online or download are grayed out, someone else checked out the book.

Search, Browse, Print or Save

Reading online, you can browse chapters from the table of contents, do a search, or go to a specific page.

- Use the controls at the top of the screen to download or print a chapter or range of pages.
- Print or save chapters or select pages as PDF files. Publishers' restrictions apply.





Need more help?

Call, e-mail or visit us in person at Ask! A Librarian.

For technical support or account help, contact Ebook Central at

Phone: 1-800-521-0600 ext 74350

Online help: http://proquest.libguides.com/ebookcentral